

# Texture for Living. Stone Craft In dustries.

Profile Book


# Texture for Living.

Stone has a unique intricacy that is simply captivating. With such diversity in shape, color and texture it's easy to see why it can dramatically enhance any exterior or interior space.

Our commitment to craftsmanship can be seen within every textural detail, countless hours spent hand-chiseling each and every natural stone before it was carefully replicated through our proprietary mold techniques. At StoneCraft we honor the masonry traditions of the past and promise to deliver quality and affordability with every stone we make.







# Farmledge

In the early 1800's farmers would remove rocks from their land in preparation for crops and livestock, often stacking the stones into long walls to help divide properties. It was estimated around 1871 that over 250,000 miles of stone walls existed across New England and New York.

The irregular stone shapes, sizes and textures of Farmledge have been molded into stone panels to re-create the time honored look of stacked stone with the benefit of a simplified installation. Farmledge stone panels are approximately 4%" high with varying lengths ranging from 7¾"–19¾".



Hamilton Farmledge



Hudson Farmledge



Westchester Farmledge

# Laurel Cavern Ledge

Laurel Cavern Ledge was meticulously crafted to create a timeless appearance. Handpicked from the rocky ravines and cliffs of North Carolina, this unique profile has rugged yet well defined features. Stones range from  $1^{"}-3\frac{1}{2}$ " in height and  $5^{"}-17^{"}$  in length.



Asher Laurel Cavern Ledge



Pennsylvania Laurel Cavern Ledge




Chardonnay Laurel Cavern Ledge



Tennessee Laurel Cavern Ledge



Hamilton Laurel Cavern Ledge





# Heritage

The warm and traditional appearance of Heritage lends itself to a wide variety of architectural styles adding elegance to any residential or commercial application. Each stone was originally hand-chiseled by masons to create rugged rectangular ashlar shapes. The profile installs into randomly coursed patterns making an impressive visual statement. Heritage stones range from 2¼"–8" in height and 3½"–17" in length.



Bucktown Heritage



Chardonnay Heritage





Hill Country Heritage



Ohio Heritage



Old Ohio Heritage



Pennsylvania Heritage



Tan Heritage



Warm Springs Heritage



Wisconsin Heritage

Warm Springs Heritage

#### Fieldstone

With a wide range of bold angular shapes and rugged surface texture, Fieldstone creates a unique visual dialog. Inspired by rustic European building techniques, Fieldstone consists of intentionally irregular shapes and sizes. The profile ranges from 2"–18" in height and 4"–18" in length, with an average of 7"×9".



Bucktown Fieldstone



Canyon Grey Fieldstone



Colorado Fieldstone



Mountain Fieldstone



Pennsylvania Fieldstone



Valley Forge Fieldstone



Warm Springs Fieldstone





# Ledgestone

The linear lines of this versatile profile create an appealing contrast of rugged texture and contemporary design. Ledgestone ranges from approximately 1"–5" in height and 5"–21" in length. Installed in a dry-stack application the stones stack tightly together horizontally as the varying stone depths create intriguing shadow play.



Bucktown Ledgestone



Kingsford Grey Ledgestone



Wisconsin Ledgestone



Chardonnay Ledgestone



Pennsylvania Ledgestone



Hamilton Ledgestone



Tennessee Ledgestone

Tennessee Ledgestone

#### Monarch

With its fine-grained texture and angular flagstone corners, Monarch is one of our largest overall profiles. Rich surface details and a blend of both large and small stones create a striking and commanding presence. Terrific for broad applications, Monarch ranges from 3"–18" in height and 4"–19" in length.



Canyon Grey Monarch



Sandstone Monarch



Mountain Monarch




Valley Forge Monarch




Pennsylvania Monarch






# Top Rock

The rubble shaped stone indigenous to Pennsylvania features subtle contours and smoother rounded edges. The sandstone appearance with its low profile face allows light to emphasize the colors inherent within each stone. Top Rock ranges from 2"–20" in height and 5"–25" in length.



Brown Top Rock



Realen Top Rock



Pennsylvania Top Rock

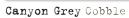


Warm Springs Top Rock

### Cobble

The sandstone textured profile Cobble is roughly chisel-cut into rectangular ashlar shapes. To soften the rugged appearance, the edges are slightly weather worn. Subtle face texture and unique beveling encourage the individuality of each stone. Cobble ranges in size from  $2\frac{1}{2}$ "–12" in height and 4"–21" in length.







Mountain Cobble



Grey Cobble



Valley Forge Cobble



#### River Rock

The distinctive and time honored shape of River Rock is easily recognizable. Soft rounded contours are slowly revealed from the gradual effects of rushing water. River Rock ranges in size from approximately  $1\frac{1}{2}$ "-15" in height and 3"-18" in length.



Adirondack River Rock

#### DutchCraft Foundation

Inspired by the old-world craftsmanship of the Pennsylvania Dutch, this substantial profile can be used to enhance the foundation of any residential or commercial project. The approximate height is 8" and the lengths come in three sizes: 18", 24" and 30".



DutchCraft Foundation

#### Accessories

StoneCraft accessories are designed to provide the finishing touch to any stone veneer application. Developed specifically to work in concert with any of our profile colors, each accessory is offered in four versatile colors.



Espresso Grey



Cream



Caramel



Wainscot Sill 20"w  $\times 3$ "H  $\times 1.5$ "D



**Keystone** 8"-5.5"w × 10"H × 1.5"D



Trim Stone 6"w × 8"h × 2"p



Rock Face Sill  $19.75\text{"W} \times 3\text{"D} \times 2\text{"H} \text{(FACE)}$  To 2.5"H (BACK)



Light Box  $8\text{"w} \times 11\text{"h} \times 1.5\text{"d}$ 



Receptacle Box  $7"w \times 8"h \times 1.5"d$ 



135° Corners Available for Heritage Profile Only



Pier Cap 26"w × 26"L × 2.5"-5.5"H



Peaked Wall Cap  $20"\text{L} \times 12"\text{W} \times 2.375"-3.5"\text{H} \\ 20"\text{L} \times 16"\text{W} \times 2"-3.5"\text{H}$ 



Flagstone Wall Cap  $37"L \times 9"w \times 2.25"H$   $37"L \times 12"w \times 2.25"H$ 



Hearthstone  $19\text{"w} \times 20\text{"l} \times 1.5\text{"h}$ 

# Profile Sizes & Quantities

Dimensions listed are approximate; actual sizes may vary slightly.

	HEIGHT	LENGTH	FLAT THICKNESS	CORNER HEIGHT	QTY./BOX
armled	.ge				
FLATS	47/8"	7¾"– 19¾"	11/4"- 11/2"		11 Sq. Ft.
CORNERS	Short Inside Return 2¾"	Long Inside Return 6%"– 10%"		47⁄8"	9 Lft.
aurel	Cavern Ledge	•••••			• • • • • • • • • • • • • • • • • • • •
FLATS	1"- 3½"	5"– 17"	1"- 21/8"		12 Sq. Ft.
CORNERS	Short Inside Return 2"– 7½"	Long Inside Return 3"– 11"		17/8"- 23/8"	8 Lft.
Heritag	·e				• • • • • • • • • • • • • • • • • • • •
FLATS	21/4"-8"	3½"– 17"	1"- 2½"		11 Sq. Ft.
CORNERS	Short Inside Return 2¼"– 4¼"	Long Inside Return 5¾"– 16"		3¾"– 10½"	7 Lft.
Fieldst	กทค				
FLATS	2" - 18"	4"– 18"	1"- 2½"		
CORNERS	Short Inside Return 1"– 534"	Long Inside Return 3"– 113%"	- 2/2	25/8"– 12"	8 Lft.
T = 3 = = = 4					
Ledgest	one 1"-5"	5"- 21"	1½"– 3"		0.C. E.
FLATS	1" – 5"  Short Inside Return		1½ – 3		9 Sq. Ft.
CORNERS	1 <sup>1</sup> / <sub>4</sub> " – 8 <sup>3</sup> / <sub>4</sub> "	Long Inside Return 3"– 13%"		17/8" – 7"	7 Lft.
Monarch	L				
FLATS	3"- 18"	4"- 19"	13/8" – 27/8"		12 Sq. Ft.
CORNERS	Short Inside Return 1¼"– 6¼"	Long Inside Return 35/8"— 153/4"		4½"– 18½"	8 Lft.
Top Roc	k				
FLATS	2"- 20"	5"- 25"	1"- 3½"		8 Sq. Ft.
CORNERS	Short Inside Return 2¾"– 5"	Long Inside Return 5½"– 15"		3¾"– 15⅓"	8 Lft.
Cobble	• • • • • • • • • • • • • • • • • • • •	• • • • • • • • • • • • • • • • • • • •			• • • • • • • • • • • • • • • • • • • •
FLATS	2½"– 12"	4"- 21"	17/8"- 23/4"		
CORNERS	Short Inside Return 21/8" – 45/8"	Long Inside Return 3"– 13¾"	1,0 2/4	2½"– 8½"	7 Lft.
Direct D					
River R	1½"– 15"	3"– 18"	2"- 3½"		Q C~ E+
	Short Inside Return		$\mathcal{L} = 372$		8 Sq. Ft.
CORNERS	1½"– 5¼"	1 <sup>3</sup> / <sub>4</sub> " – 8 <sup>1</sup> / <sub>2</sub> "		1½"– 12"	10 Lft.
DutchCr	raft Foundation				
	011*	18", 24", & 30"	1½"		117 Sq. Ft.
FLATS	8"*				

<sup>\*</sup>Flats include eight 16" × 16" jumpers.



Ladir

Tractic

Tract



Texture for Living.

StoneCraft.com | 1-888-580-6448